

15-17.11.2017 · 上海 Shanghai

展会初步报告

November 24 2017 2017 年 11 月 24 日

# THE RESULTS ARE BETTER THAN EXPECTED 展会成绩比预期理想

## Preliminary Visitor Statistics / Analysis 初步观众数据及分析

**VISITOR** DATA: Total **Number of Registered Visitors** & Their **Origins** 

观众数据: 登记出席总人数 及地区来源

|       | Domestic China Visitors | Overseas Visitors     | TOTAL                  |
|-------|-------------------------|-----------------------|------------------------|
|       | 中国境内观众                  | 海外观众                  | 总计                     |
| TOTAL | 9,941                   | 1,156                 | 11,097                 |
| 总计    | 9,896 [ <i>2016</i> ]   | 1'150 [ <i>2016</i> ] | 11,046 [ <i>2016</i> ] |
|       | 9.856 [ <i>2015</i> ]   | 1'132 [ <i>2015</i> ] | 10.988 [ <i>2015</i> ] |

The above figures include:

以上数字包括:

1. Onsite Registered Visitors

- 1、现场登记观众
- 2. **Pre-Registered** Visitors before show Showing Up
- 2、**网上预登记**并出席的观众
- 3. Visitors Invited by Exhibitors Showing Up
- 3、参展商邀请并出席的观众

Corresponding figures of the last SFCHINA2016 (*Guangzhou*) & SFCHINA2015 (*Shanghai*) editions are shown in smaller types. 下方小字为「2016 年中国国际表面处理展(广州)」及「2015 年中国国际表面处理展(上海)」数据

Analysis 分析

- Total number of domestic and overseas visitors recorded moderate increases.
- 中国境内及海外观众出席人数均录得轻微增长。

VISITOR DATA: Total Number of Visiting Man Trips

观众数据:参观总人次

|                             | 2017-11-15                                     | 2017-11-16   | 2017-11-17   |   |
|-----------------------------|--|--|--|---|
|                             | DAY 1<br>展期第一天                                 | DAY 2<br>展期第二天   | DAY 3<br>展期第三天   | TOTAL<br>总计   |
| Debuting Visitors           | 6,153  | 4,264  | 680  | 11,097  |
| 首次入场观众                      | 6,203 [ <i>2016</i> ]<br>6,140 [ <i>2015</i> ] | <b>4,011</b> [ <i>2016</i> ]<br><b>3,995</b> [ <i>2015</i> ] | 832 [ <i>2016</i> ]<br>853 [ <i>2015</i> ]               | <b>11,046</b> [ <i>2016</i> ] <b>10,988</b> [ <i>2015</i> ] |
| Returning Visitors          |  | 1,521  | 515  |   |
| 再入场观众                       | _  | <b>1,510</b> [ <i>2016</i> ]<br><b>1,495</b> [ <i>2015</i> ] | <b>482</b> [ <i>2016</i> ]<br><b>496</b> [ <i>2015</i> ] |   |
| Total Man-trips on that day | 6,153  | 5,785  | 1,195  | 13,133  |
| 当天参观总人次                     | 6,203 [ <i>2016</i> ]<br>6,140 [ <i>2015</i> ] | <b>5,521</b> [ <i>2016</i> ] <b>5,490</b> [ <i>2015</i> ]    | 1,314 [ <i>2016</i> ]<br>1,349 [ <i>2015</i> ]           | 13,038 [ <i>2016</i> ]<br>12,979 [ <i>2015</i> ]            |

<sup>&#</sup>x27;Debuting Visitors': Total Number of Visitors Attending the Show for the First Trip.

Analysis 分析

- The growing numbers of returning visitors indicate visitors spent longer time on show floor
- 再入场观众人数持续增加,显示观众展会逗留时间比以前长。

Detailed Post-Exhibition Report will be available in January 2018. 详细展会报告将于 2018 年 1 月发布。

Exposition 新展星展览(深圳)有限公司 NEW EXPOSTAR (SZ) CO., LTD.







<sup>&#</sup>x27;Returning Visitors': Visitors Re-Visiting the Show after the First Trip.

<sup>「</sup>首次入场观众」指当天首次出席的观众

<sup>「</sup>再入场观众」指于展期第一天或/及第二天曾进场参观、而再次入场参观的观众



15-17.11.2017 • 上海 Shanghai

## Exhibitor Statistics & Analysis 展商数据及分析

#### EXHIBITOR DATA

展商数据

| Zone 展区  1 = Coating Applications & Coating Products 涂装及涂料产品  1A = Environmental, Safety & Protection^ 环境保护、安全及个人保护设备 | Overseas,<br>Hong Kong & Taiwan<br>Regions<br>海外及香港/台湾地区 |              | Domestic China<br>中国境内                   |             | TOTAL<br>总计  |  |  |
|---|--|--------------|--|-------------|--------------|--|--|
| 2 = Electroplating & Finishing Technology<br>电镀及表面精饰  | Zone<br>1 ⊠  | Zone<br>1A ⊠ | Zone<br>2 区                              | Zone<br>1 ⊠ | Zone<br>1A ⊠ | Zone<br>2 区  |  |
|   | 76   | 5            | 33                                       | 131         | 23           | 70   |  |
| No. of Exhibiting Companies   | 114  |              | 224                                      |             |              | 338  |  |
| 代表公司数目  | 82 [ <i>2016</i> ]<br>115 [ <i>2015</i> ]                |              | 193 [2016]<br>181 [2015]                 |             |              | <b>275</b> [ <i>2016</i> ]<br><b>296</b> [ <i>2015</i> ] |  |
|   | 14   | 0*           | 11                                       | 24          | 7*           | 29   |  |
| No. of New Exhibitors   | 25   |              | 60                                       |             |              | 85   |  |
| 首次参展公司数目  | 10 [ <i>2016</i> ]<br>21 [ <i>2015</i> ]                 |              | 63 [ <i>2016</i> ]<br>43 [ <i>2015</i> ] |             |              | 73 [2016]<br>64 [2015]                                   |  |
| Regions / Countries Represented<br>参展商代表国家/地区   | _  |              | _  |             |              | <b>20</b><br>19 [2016]<br>18 [2015]                      |  |
| Attending Representatives from Exhibitors<br>参展商代表出席总人数   |  |              |  |             |              |  | <b>2,925</b><br>2,802 [ <i>2016</i> ]<br>3,406 [ <i>2015</i> ] |

Corresponding figures of the last SFCHINA2016 (*Guangzhou*) & SFCHINA2015 (*Shangha*) editions are shown in smaller types. 下方小字为「2016 年中国国际表面处理展(广州)」及「2015 年中国国际表面处理展(上海)」数据

- ^ New Exhibit Zone introduced for the first time in this year.
  本届新增展区
- \* New Exhibitors not participated in past editions. 未曾于以往展会参展的新展商数目

Analysis 分析

- A total of 28 exhibitors participated in the new exhibit zone of 'Environmental, Safety & Protection'.
- The total number of 338 exhibiting companies in SFCHINA2017 indicated a 22.9% growth compared to the last 2016 Guangzhou edition.
- 本届新增的「环境保护、安全及个人保护设备」展区共有 28 家参展公司展出。
- 本届参展公司总数达 338 家,较 2016 年广州展增加 22.9%。

### Statistics & Analysis on Accompanying Technical Programmes 展会同期举行活动数据及分析

#### TECHNICAL SEMINARS 专题技术讲座

Analysis 分析

- This year's technical seminars attracted an average number of 50 attendees per session, the best results in recent years.
- 本届各专题技术讲座平均出席人数为每场 50 人,是近年之冠。

Detailed Post-Exhibition Report will be available in January 2018. 详细展会报告将于 2018 年 1 月发布。












15-17.11.2017 • 上海 Shanghai

## Snapshots from SFCHINA2017 本届展会实况






























Detailed Post-Exhibition Report will be available in January 2018. \_详细展会报告将于2018年1月发布。







www.sfchina.net